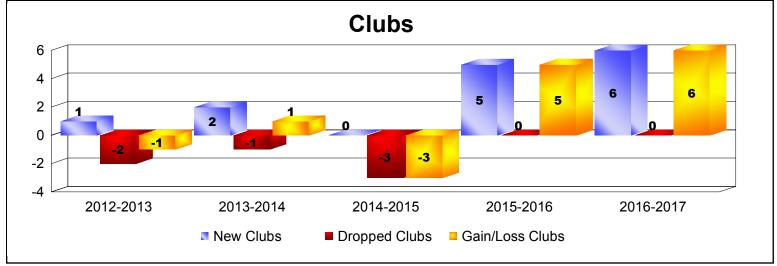
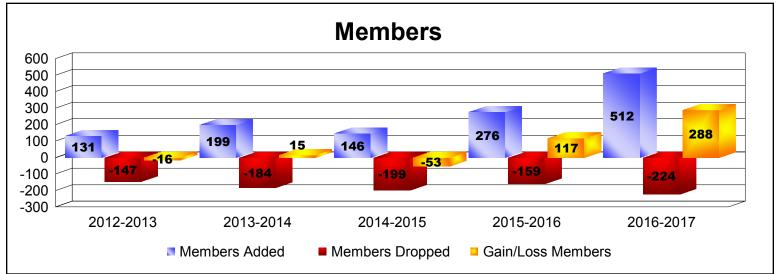
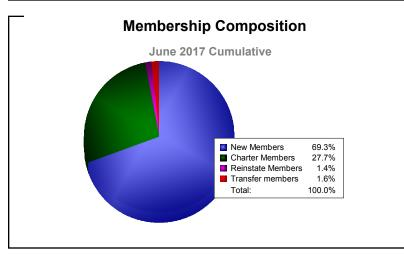
District B 7

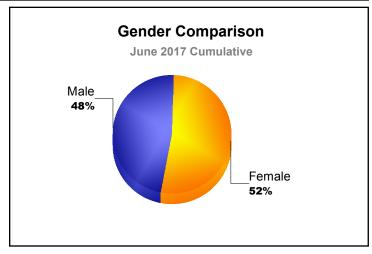
As of June 2017 Cumulative

| Year | New Clubs | Dropped Clubs | Gain/ Loss Clubs | New Members | Charter Members | Reinstate Members | Transfer Members | Total Member Added | Total Members Dropped | Gain/ Loss Members |
|-----------|--------------|------------------|------------------------|----------------|--------------------|----------------------|---------------------|--------------------------|-----------------------------|--------------------------|
| 2012-2013 | 1 | -2 | -1 | 76 | 21 | 28 | 6 | 131 | -147 | -16 |
| 2013-2014 | 2 | -1 | 1 | 108 | 61 | 24 | 6 | 199 | -184 | 15 |
| 2014-2015 | 0 | -3 | -3 | 116 | 8 | 11 | 11 | 146 | -199 | -53 |
| 2015-2016 | 5 | 0 | 5 | 159 | 113 | 4 | 0 | 276 | -159 | 117 |
| 2016-2017 | 6 | 0 | 6 | 355 | 142 | 7 | 8 | 512 | -224 | 288 |
| Average | 3 | -1 | 2 | 163 | 69 | 15 | 6 | 253 | -183 | 70 |









MBR0065 Page 1 of 1 7/21/2017 12:53:05PM